3000VAC isolation test voltage, EPC13, flyback transformer



FEATURES

- 85 ~ 305VAC wide input voltage range
- EPC13 Bobbin
- Meets UL/EN 62368 standards

TTLS03-15BxxT transformer series feature with 3000VAC primary to secondary isolation, an operating ambient temperature range of -40 \degree to +110 \degree . It can be used with our control IC SCM1702ASA to achieve flyback power supply design with wide input volatge range and various protection functions and superior EMI performance.

Selection Guide							
Part No.	Input Voltage (VAC)	Output Voltage (VDC)	Output Current (mA)	Auxiliary Voltage (VDC)	Auxiliary Current (mA)	Typical Power (W)	Typical Operating Frequency (kHz)
TTLSO3-15BO5T	85 ~ 305	5	600	18.65	20	3	65
TTLSO3-15B12T	85 ~ 305	12	250	17.76	20	3	65
Note: Pafer to Schematic for pins and phase points of the transformers							

Note: Refer to Schematic for pins and phase points of the transformers.

Electrical Specifications							
Part No.	Inductance [®] (uH)		DCR(m Ω) Typ.			K	
	Input Inductance	Leakage Inductance Max.	N1	N2	N3	(Flux Density Factor) (Gauss/A)	
TTLSO3-15BO5T	952.56±10%	80.00	3580	40	1620	5911	
TTLS03-15B12T	952.56±10%	80.00	3580	326	1500	5911	

Notes: ①The test signal of the inductance are 10kHz and 100mV, test the leakage inductance of N1 based on N2 and N3 are shorted;
②To ensure the transformer will not saturate in all of the applications and conditions, the peak flux density(Bm) should remain below 3000Gauss. Use the following formula to calculate the peak flux density: Bm=K*lpk, lpk stands for the peak current of input, which unit is A;
③Approximate transformer core loss(Pcv) can be calculated as following formula: Pcv=3.9E-14*f^{1.82*} △ B^{2.59}, the unit of Pcv is W, f stands for operating frequency, which unit is kHz, △B is the operating flux density, which unit is Gauss. △B can be calculated as: △B=K*△I.

General	Specification	ŊS					
ltem		Operating Conditions	Min.	Тур.	Max.	Unit	
Isolation	N1, N3 to N2	Electric Strength Test for 1 minute, leakage current <5mA	3000			VAC	
	N1 to N3	Electric Strength Test for 1 minute, leakage current <1mA	1000			VDC	
Operating Temperature [®]			-40		+110		
Storage Temperature [®]			-40		+110	°C	
Storage Humidity		Non-condensing			95	%RH	
Reflow Soldering Temperature®			Peak tem ≤60s over	-	maximum dı	uration time	
Creepage Distance			5.7				
Clearance			5.7			mm	
Notes: ①The	temperature of the tro	insformer (ambient plus temperature rise) should be within the opera	tina temperat	ure ranae:			

2 The storage temperature of the transformer only;

3 We suggest that times of reflow soldering should not exceed twice.

The isolation strap of the peripheral is designed to meet the elegrapee and a

④The isolation strap of the peripheral is designed to meet the clearance and creepage distance.

Mechanical Specifications				
\M/oight	TTLS03-15B05T	2.70g (time)		
Weight	TTLS03-15B12T	3.70g (Тур.)		

MORNSUN[®]

MORNSUN Guangzhou Science & Technology Co., Ltd.

Page 1 of 3

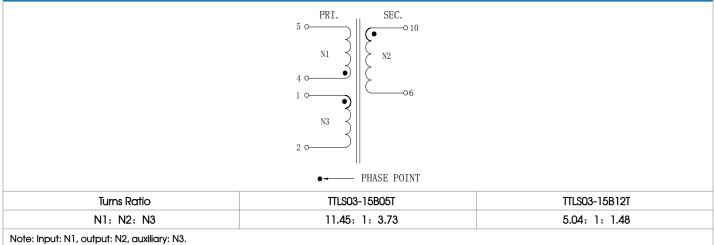
MORNSUN Guangzhou Science & Technology Co., Ltd. reserves the copyright and right of final interpretation

AC/DC Transformer TTLS03-15BxxT Series

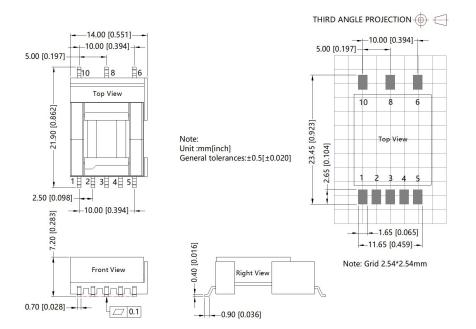


Material Certification	
Material	UL No.
Bobbin	E54705
Tape	E17385
Wire 1	E234867
Wire 2	E206440
Varnish	E317427
Glue	E250719

Schematic



TTLS03-15B05T Dimensions and Recommended Layout



MORNSUN®

MORNSUN Guangzhou Science & Technology Co., Ltd.

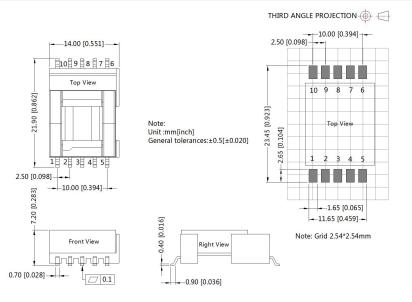
2020.09.15-A/4

Page 2 of 3

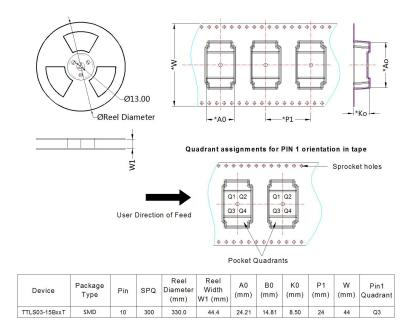
MORNSUN Guangzhou Science & Technology Co., Ltd. reserves the copyright and right of final interpretation

MORNSUN®

TTLS03-15B12T Dimensions and Recommended Layout



Tape and Reel Info



Note:

- 1. For additional information on Product Packaging please refer to <u>www.mornsun-power.com</u>. Packaging bag number: 58220092;
- 2. Unless otherwise specified, parameters in this datasheet were measured under the conditions of Ta=25 °C , humidity<75% , 10kHz and 100mV;
- 3. All index testing methods in this datasheet are based on our company corporate standards;
- 4. We can provide product customization service, please contact our technicians directly for specific information;
- 5. Our products shall be classified according to ISO14001 and related environmental laws and regulations, and shall be handled by qualified units.

Mornsun Guangzhou Science & Technology Co., Ltd.

Address: No. 5, Kehui St. 1, Kehui Development Center, Science Ave., Guangzhou Science City, Huangpu District, Guangzhou, P. R. ChinaTel: 86-20-38601850Fax: 86-20-38601272E-mail:info@mornsun.cnwww.mornsun-power.com

MORNSUN®

MORNSUN Guangzhou Science & Technology Co., Ltd.

2020.09.15-A/4

Page 3 of 3

MORNSUN Guangzhou Science & Technology Co., Ltd. reserves the copyright and right of final interpretation