

S/N: K35836

Size: 15W Series

8 Rev: A0

Issue Date : 29-12-21 Sheet No. : 1 OF 9

SPECIFICATION FOR APPROVAL

	CUSTO	OMER APPI	ROVAL		
CONTENT:					
SIGNATURE:		DATE	7.		
CUSTOMER:			<u>٠</u> ٠٠		
PART NO.: Please sign and re	turn one conv	HM065	REV:	A0	
All production un pecifications remain		_		specificat	ion,Compo
		Manufacturer			
Approved	Checked	Prepared	QA		Sales
Iodel No.: <u>K15V12012</u>	20G B55S68	Unit Co	olor: <u>BI</u>	LACK	
nput: 100-240V	AC 50/60Hz		Output:	12.0V _{DC}	1.2A
roduct Category: AC A	DAPTOR D	Description: ROHS			
	Dongguan Guar	njin Electronics Tec	chnology Co.,	Ltd	
	King Pow	verleader(HongKon	g)Limited		
Address:Block 1	6 Qiantou New I	ndustrial Park Nius	han,Dongche	ng District	Dongguan

City, Guangdong Province, China

TEL:0769-23286919 FAX:0769-23286658



S/N: K35836 Size: 15W Series Rev: A0

Issue Date : 29-12-21 Sheet No. : 2 OF 9

INDEX				
NO.	DESCRIPTION	PAGE	REMARK	
1	Revision History	3		
2	Electrical Performance	4-5		
3	Mechanical Characteristics	5-6		
4	Environmental	6		
5	Surface Structure	6		
6	Safety & EMC	6		
7	Reliability	6		
8	Appearance Drawing	7		
9	Nameplate	8		
10	Packing Drawing	9		



S/N: K35836 Size: 15W Series Rev: A0

Issue Date : 29-12-21 Sheet No. : 3 OF 9

1.0HISTORY REVISION



S/N: K35836 Size: 15W Series Rev: A0

Issue Date : 29-12-21 Sheet No. : 4 OF 9

2.0 Electrical performance

2.1 Input Characteristics:

Rated input voltage	100-240Vac
Operating range	90-264Vac
Rated input frequency	50-60Hz
Rated input current	0.45A Max.
Power consumption (no loading)	0.1W Max. (Input voltage 115V and 230V)
Primary current protection	An adequate internal fuse on the AC input line is provide.
Configuration	Conductor

2.2 Output Characteristics:

2.2.1	Nominal dc output voltage	12.0V	
2.2.2	Minimum load current	0.0A	
2.2.3	Rating load current	1.2A	
2.2.4	Rating output power	14.4W	
2.2.5	Line regulation	The line regulation is less than ±5% while measuring at rated load and +/-10% of input voltage changing.	
2.2.6	Load regulation	The load regulation for output is less than ±5%, at measured output load from 10% to 100% rated load .	
2.2.7	No load voltage range	11.4-12.6V	
2.2.8	Ripple and noise	≤240mVp-p	
		Full load Ripple and noise 240mVp-pmax. Measurement is done by 20MHZ bandwidth oscilloscope and the output Paralleled a 0.1µF ceramic capacitor and a 10µF electrolysis capacitor.(test under the Condition of rated input and rated output)	
2.2.9	Average efficiency	Accord with energy level VI. Average efficiency 83.92% minimum	
		115V/60Hz and 230V/50Hz, output current from 100%, 75%, 50%, 25%.	



Model No. :K15V120120G B55S68 Rev : A0

2.2.10	Turn on delay time	Less than 5000 mS . At nominal input AC voltage and full load
2.2.11	Rise time	The Supply shall have a start-up rise time of less than 100 mS to rise to within regulation limits for all DC outputs.
2.2.12	Hold up time	5 mS minimum At nominal input AC voltage and full load
2.2.13	Output over-shoot	Less than 10% of nominal voltage value
2.2.14	Protection function	
	Over current protection	At rated AC input, output current in the range of/_ the power supply will protect

2.3Dielectric Withstand Voltage (HI-POT):

Engineering test:This Adapter shall be applied 3000Vac for 60s between AC input terminal to DC output terminal and enclosure. The cutoff current is specified as 10 mA; Large cargo product testing: This Adapter shall be applied 3000Vac for 2s between AC input terminal to DCoutput terminal and enclosure. The cutoff current is specified as 10 mA

2.4 Insulation Resistance:

DC $\underline{500}$ V $\underline{30}$ M Ω min between input to output and enclosure.

2.5 Overload Test:

In an ambient temperature of $\underline{25}^{\circ}$ C applies a power source of rated input with the output load adjusted to 10% of rated output and rated continuously for $\underline{4}$ Hours, after turning off 60 minutes in normal temperature.

2.6 Humidity Test:

Temperature $\underline{45}^{\circ}$ C, $\underline{90}$ RH for $\underline{4}$ Hours after taken out from oven.

3.0 Mechanical Characteristics

3.1 Strain Relief Test:

Plug or SR, at their 30cm position applied a weight of 10 lbs, 1 minutes after the shift is less than 2MM.

3.2 Cord Bending Test:

The cord shall withstand a weight of $\underline{250}$ g, swinging from left to right at an angle of $\underline{120}$ degree, $\underline{40}$ cycle/min, $\underline{1000}$ times minimum. The cord shall be conductible.

3.3 Drop Test:

Product shall be dropped from a height of 80cm, onto 1cm thickness dry wood surface 1 times from 3 different surface.

4.0 Environmental:

4.1 Operating Temperature and Humidity Range:

Operate over the temperature range of 0° to 45° , 20° to 90° relative humidity no condensation.

4.2 Storage Temperature and Humidity Range



Model No. :K15V120120G B55S68 Rev : A0

 S/N: K35836
 Issue Date: 29-12-21

 Size: 15W Series
 Sheet No.: 6 OF 9

The operation specified herein will not be adversely affected if stored or transported within the temperature limits of -20° to $+70^{\circ}$ with relative humidity up to 90% no condensation.

5.0 Surface Structure:

5.1 Appearance: Rift, dirty etc. are not permitted.

5.2 Outline: Dimension and express as drawing

5.3 Net Weight: 120g Max.

6.0 Safety & EMC

6.1 Safety Standard :EN62368-1:2014/A11:20176.2 EMC Standard : EN55032:2015,EN55035:2017

7.0 MTBF:

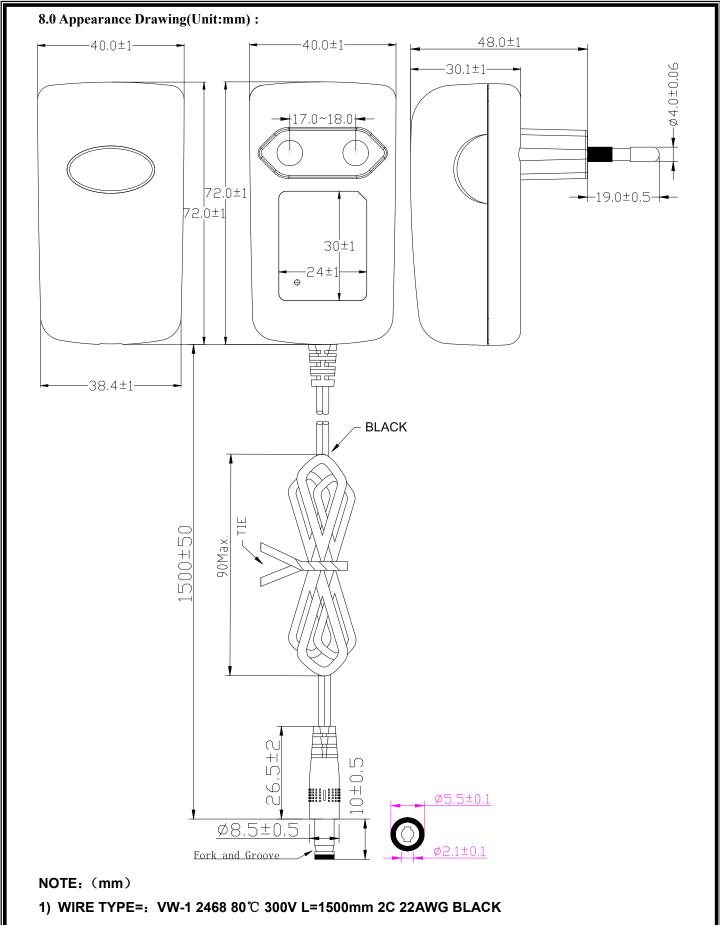
the design and construction of this power supply shall exhibit a minimun mean time between failure of 35000 hours full rated load operation at 20--25 $^{\circ}$ C.

KPTEC®

Model No. :K15V120120G B55S68 Rev : A0

 S/N: K35836
 Issue Date: 29-12-21

 Size: 15W Series
 Sheet No.: 7 OF 9



2) 2) DC PLUG SIZE: 5.5*2.1*10MM

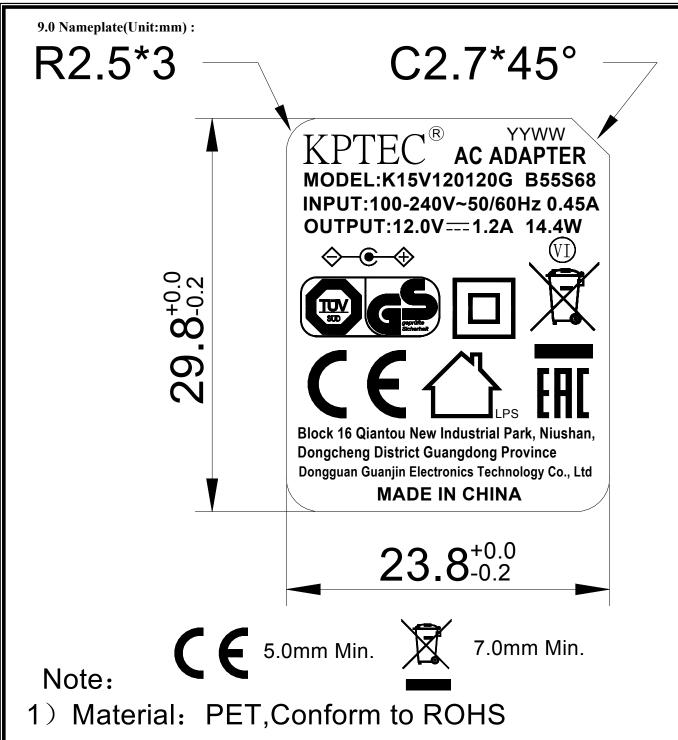
3) THE POLARITY =:



Size: 15W Series

Sheet No.: 8 OF 9

Rev: A0 S/N: K35836 Issue Date: 29-12-21



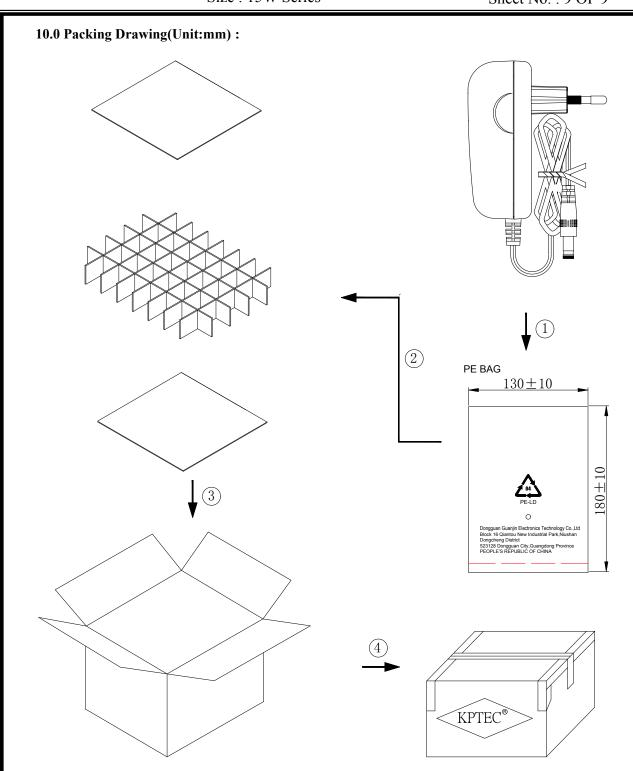
2) Color: WHITE characters BLACK background

3) "YYWW"expressed the production cycle: "YY" the year, "WW" the week.



S/N : K35836 Size : 15W Series Rev: A0

Issue Date : 29-12-21 Sheet No. : 9 OF 9



NOTE: A case of 120PCS, a total of 3 layers, 40 PCS/layer.

- 1) Cardboard and Corrugated Board Material: B=C 2) PE Bag Material:0.03mm
- 3) Outer Carton Material: A=B

- 4) Anlistatig: No requirement.
- 5) Environmental protection requirement: 94/62/EC.
- 6) We will select cardboard packing if customer don't specify packing type.
- 7) The sample package for temporary packaging, the big goods packaging as shown above packaging.