

S/N: K35825

Size: 48W Series

Rev: A0

Issue Date : 29-12-21

Sheet No.: 1 OF 10

SPECIFICATION FOR APPROVAL

| | CUSTO | OMER APPE | ROVAL | |
|--------------------------------------|---------------------------------------|-----------------------|----------------|-----------------|
| CONTENT: | | | | |
| | | | | |
| SIGNATURE: | | DATE | : | |
| CUSTOMER: | | HM065 | | |
| PART NO.: | |] | REV: A(|) |
| Please sign and r | eturn one conv | | | |
| Il production uni | ts will be buil | t according to | this specifica | tion. The compo |
| pecifications remai | | _ | - | , |
| | ii as saille, its bi | iand can be chan | geu | |
| | | | | |
| | | | | |
| | | | | |
| | | Manufacturer | | |
| Approved | Checked | Manufacturer Prepared | QA | Sales |
| Approved | Checked | . 1 | QA | Sales |
| Approved | Checked | . 1 | QA | Sales |
| Approved | Checked | . 1 | QA | Sales |
| Approved | Checked | . 1 | QA | Sales |
| | | Prepared | | |
| Approved Model No.: <u>K48V1204</u> | | . 1 | | Sales |
| | 00G B55S68 | Prepared | color: B | LACK |
| Model No.: <u>K48V1204</u> | 00G B55S68 V _{AC} 50/60Hz | Prepared Unit C | color: B | LACK |

King Powerleader(HongKong)Limited

Address:Block 16 Qiantou New Industrial Park Niushan, Dongcheng District Dongguan

City, Guangdong Province, China

TEL:0769-23286919 FAX:0769-23286658



S/N: K35825

Size: 48W Series

Rev: A0

Issue Date : 29-12-21

Sheet No.: 2 OF 10

| INDEX | | | |
|-------|--------------------------------|------|--------|
| NO. | DESCRIPTION | PAGE | REMARK |
| 1 | Revision History | 3 | |
| 2 | Electrical Performance | 4-5 | |
| 3 | Mechanical Characteristics | 5-6 | |
| 4 | Environmental | 6 | |
| 5 | Surface Structure | 6 | |
| 6 | Safety & EMC | 6 | |
| 7 | Reliability | 6 | |
| 8 | Others | 6-7 | |
| 9 | Working Manual & Block Diagram | 7 | |
| 10 | Appearance Drawing | 8 | |
| 11 | Nameplate | 9 | |
| 12 | Packing Drawing | 10 | |
| | | | |
| | | | |
| | | | |
| | | | |
| | | | |
| | | | |



S/N: K35825 Size: 48W Series Rev: A0

Issue Date: 29-12-21

Sheet No.: 3 OF 10

| .0HISTORY REVISION | | | |
|--------------------|------------------|-------------|--------|
| Revision Date | Revision Page | Description | Remark |
| | | | |
| | | | |
| | | | |
| | | | |
| | | | |
| | | | |
| | | | |
| | | | |
| | | | |
| | | | |
| | | | |
| | | | |
| | | | |
| | | | |
| | | | |
| | | | |
| | | | |
| | | | |
| | | | |
| | | | |



S/N: K35825

Size: 48W Series

Rev: A0

Issue Date : 29-12-21 Sheet No.: 4 OF 10

2.0 Electrical performance

2.1 Input Characteristics:

| Rated input voltage | 100-240Vac |
|--------------------------------|--|
| Operating range | 90-264Vac |
| Rated input frequency | 50-60Hz |
| Rated input current | 1.2A Max. |
| Power consumption (no loading) | 0.1W Max. (Input voltage 115V and 230V) |
| Primary current protection | An adequate internal fuse on the AC input line is provide. |
| Configuration | Conductor |

2.2 Output Characteristics:

| 2.2.1 | Nominal dc output voltage | 12.0V |
|--------|---------------------------|---|
| 2.2.2 | Minimum load current | 0.0A |
| 2.2.3 | Rating load current | 4.0A |
| 2.2.5 | Rating output power | 48.0W |
| 2.2.6 | Line regulation | The line regulation is less than ±5% while measuring at rated load and +/-10% of input voltage changing. |
| 2.2.7 | Load regulation | The load regulation for output is less than $\pm 5\%$, at measured output load from 10% to 100% rated load . |
| 2.2.8 | No load voltage range | 11.4-12.6V |
| 2.2.9 | Ripple and noise | ≤200mVp-p |
| | | Full load Ripple and noise 200mVp-pmax. Measurement is done by 20MHZ bandwidth oscilloscope and the output Paralleled a 0.1µF ceramic capacitor and a 10µF electrolysis capacitor.(test under the Condition of rated input and rated output) |
| 2.2.10 | Average efficiency | Accord with energy level VI. Average efficiency 87.77% minimum |
| | | 115V/60Hz and 230V/50Hz, output current from 100%, 75%, 50%, 25%. |



Model No.:K48V120400G B55S68 Rev : A0

| 2.2.11 | Turn on delay time | Less than 3000 mS . At nominal input AC voltage and full load |
|--------|-------------------------|---|
| 2.2.12 | Rise time | The Supply shall have a start-up rise time of less than 100 mS to rise to within regulation limits for all DC outputs. |
| 2.2.13 | Hold up time | 5 mS minimum At nominal input AC voltage and full load |
| 2.2.14 | Output over-shoot | Less than 10% of nominal voltage value |
| 2.2.15 | Protection function | |
| | Over current protection | At rated AC input, output current in the range of _/_, the power supply will protect |

2.3Dielectric Withstand Voltage (HI-POT):

Engineering test:This Adapter shall be applied 3000Vac for 60s between AC input terminal to DC output terminal and enclosure. The cutoff current is specified as 10 mA; Large cargo product testing: This Adapter shall be applied 3000Vac for 2s between AC input terminal to DCoutput terminal and enclosure. The cutoff current is specified as 10 mA

2.4 Insulation Resistance:

DC $\underline{500}$ V $\underline{30}$ M Ω min between input to output and enclosure.

2.5 Overload Test:

In an ambient temperature of $\underline{25}^{\circ}$ C applies a power source of rated input with the output load adjusted to 10% of rated output and rated continuously for $\underline{4}$ Hours, after turning off 60 minutes in normal temperature.

2.6 Humidity Test:

Temperature 40°C, 90~95% RH for 4 Hours after taken out from oven.

3.0 Mechanical Characteristics

3.1 Strain Relief Test:

Distance plug or 30CM SR position to impose a 10 pound weight, 1 minutes after the shift is less than 2MM o

3.2 Cord Bending Test:

The cord shall withstand a weight of $\underline{400}$ g, swinging from left to right at an angle of $\underline{120}$ degree, $\underline{40}$ cycle/min, $\underline{1000}$ times minimum. The cord shall be conductible.

3.3 Drop Test:

Product shall be dropped from a height of <u>80</u>cm, onto 1cm thickness dry wood surface 1 times from 3 different surface.

4.0 Environmental:

4.1 Operating Temperature and Humidity Range:

Operate over the temperature range of 0° C to 35° C , 20% to 90% relative humidity no condensation.

4.2 Storage Temperature and Humidity Range

The operation specified herein will not be adversely affected if stored or transported within the temperature limits of -20° C to $+70^{\circ}$ C with relative humidity up to 90% no condensation.



S/N: K35825

Size: 48W Series

Rev: A0

Issue Date : 29-12-21

Sheet No.: 6 OF 10

5.0 Surface Structure:

5.1 Appearance: Rift, dirty etc. are not permitted.5.2 Outline: Dimension and express as drawing

5.3 Net Weight: <u>230g Max</u>.

6.0 Safety & EMC:

6.1 Safety Standard :EN62368-1:2014/A11:20176.2 EMC Standard : EN55032:2015,EN55035:2017

7.0 MTBF:

The design and construction of this power supply shall exhibit a minimun mean time between failure of 35000 hours full rated load operation at 20--25℃.

8.0 Others:

8.1 Instructions:

This power unit is intended to be correctly orientated in a vertical or floor mount position.

8.2 CAUTION (ATTENTION):

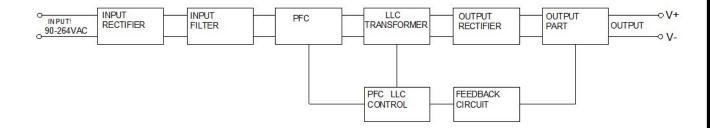
8.2.1 FOR INDOOR USE ONLY

(POUR UTILISATION À L'INTÉRIEUR SEULEMENT)

8.2.2 RISK OF FIRE OR ELECTRIC SHOCK

(RISQUES D'INCENDIE OU DE CHOC ÉLECTRIQUES)

9.0 WORKING MANUAL& BLOCK DIAGRAM:



KPTEC®

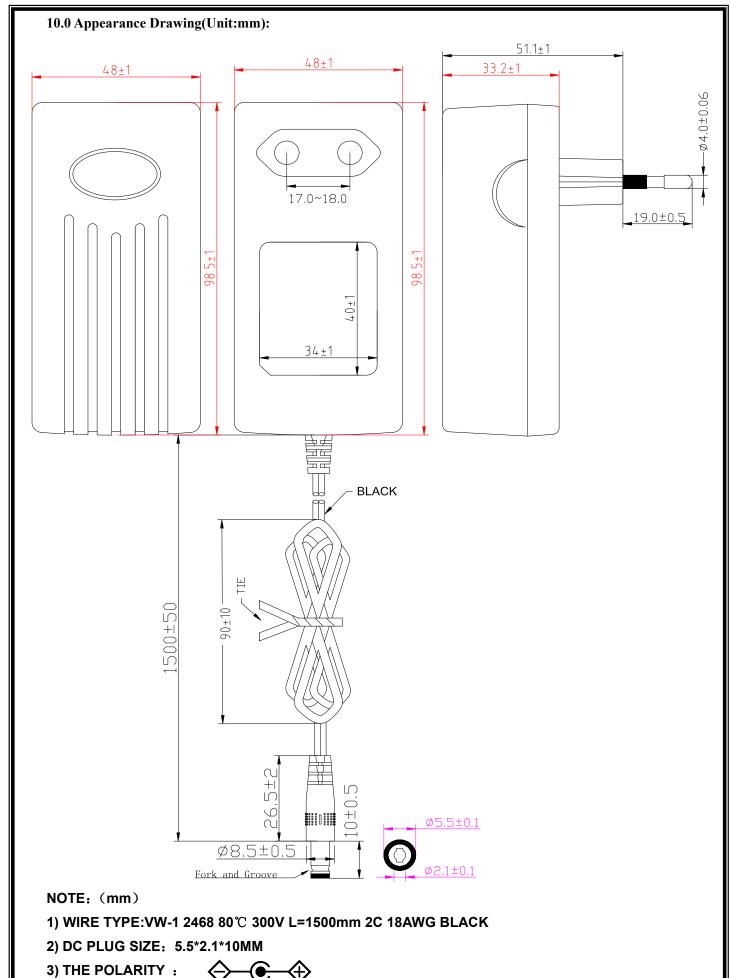
Model No.:K48V120400G B55S68

S/N: K35825

Size: 48W Series

Rev: A0

Issue Date : 29-12-21 Sheet No.: 7 OF 10



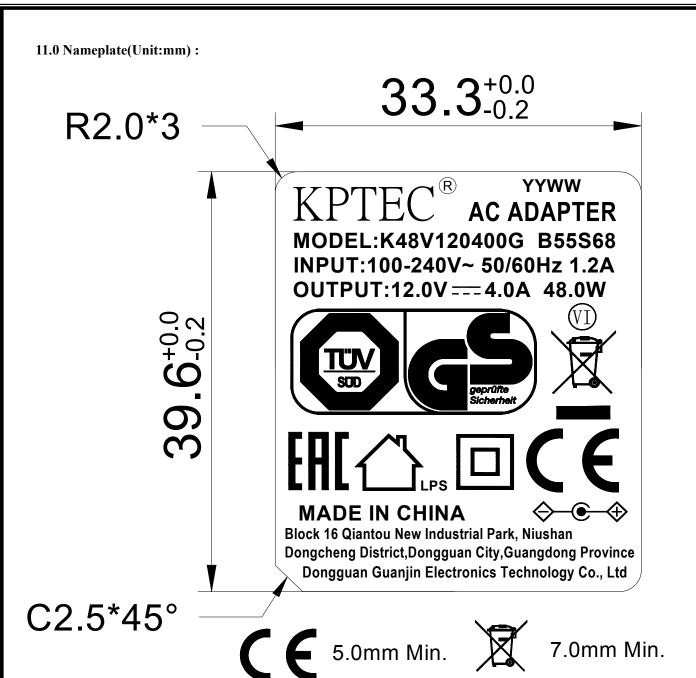


S/N: K35825

Size: 48W Series

Rev: A0

Issue Date: 29-12-21 Sheet No.: 8 OF 10



- Note:
- 1) The inscription board for radium carving
- 2) "YYWW"expressed the production cycle:"YY" the year, "WW" the week.

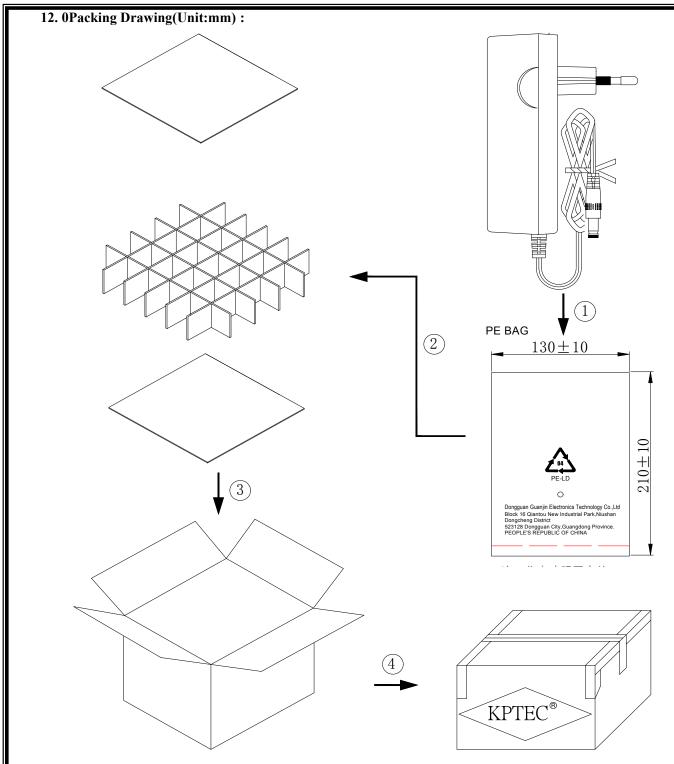


S/N: K35825

Size: 48W Series

Rev: A0

Issue Date : 29-12-21 Sheet No.: 9 OF 10



NOTE: A case of 60 PCS, a total of 2 layers, 30 PCS/layer.

1) Cardboard and Corrugated Board Material: B=C 2) PE bag Material:0.03mm

3) Outer Carton Material: A=B

4) Anlistatig: No requirement.

- 5) Environmental protection requirement: 94/62/EC.
- 6) We will select cardboard packing if customer don't specify packing type.
- 7) The sample package for temporary packaging, the big goods packaging as shown above packaging.